

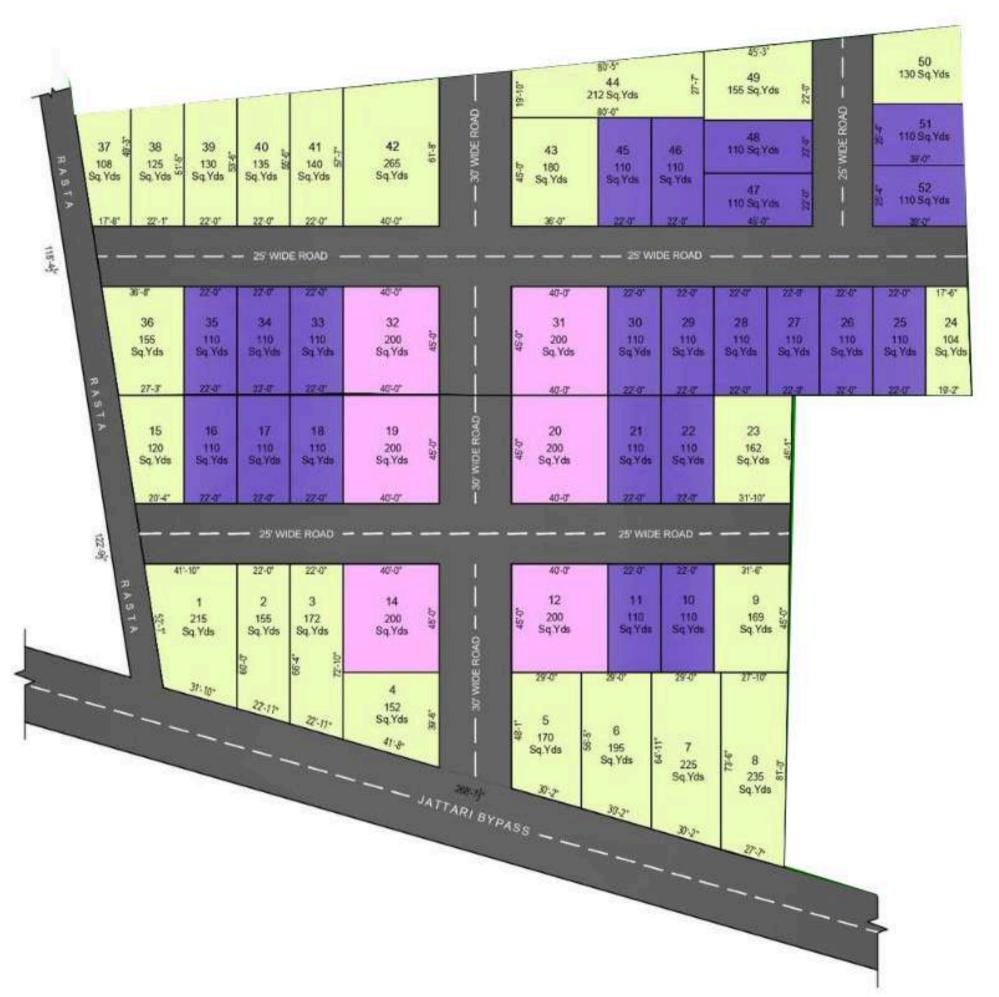




Your Oasis Of Luxury







AREA DETAILS PHASE - 1

Land Area

4708.446 Sq. Yds 3936.860 Sq. Mtr. 0.973 Acres

Plot Area

3126.374 Sq. Yds. 2614.047 Sq.Mts.

Road Area

1582.072 Sq.Yds. 1322.813 Sq. Mts.

AREA DETAILS PHASE - 2

Land Area

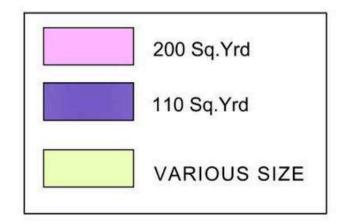
5440.152 Sq. Yds 4548.660 Sq. Mtr. 1.124 Acres

Plot Area

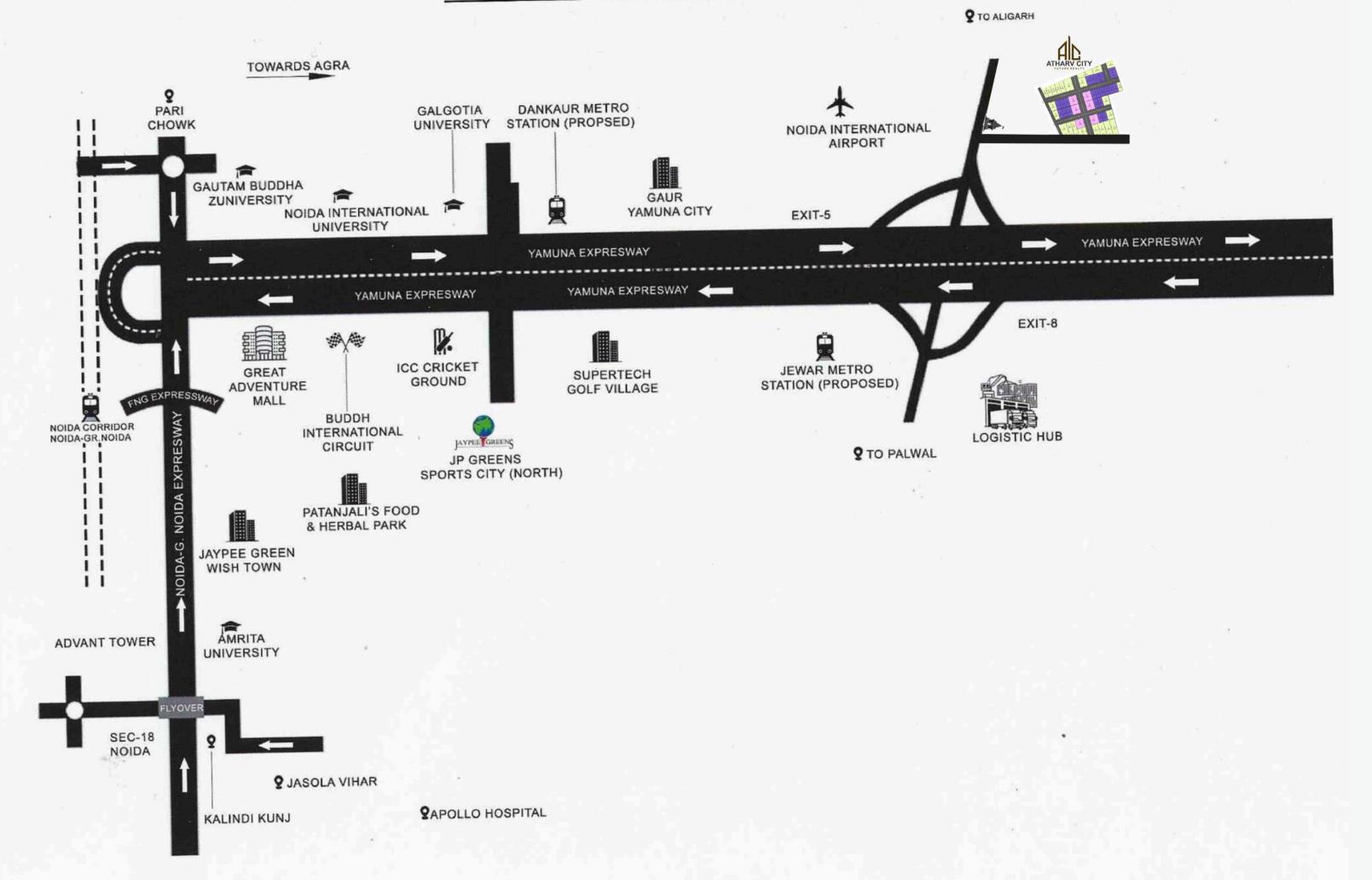
3858.08 Sq. Yds. 3225.847 Sq.Mts.

Road Area

1582.072 Sq.Yds. 1322.813 Sq. Mts.



LOCATION MAP




Distance & Connectivity































- Near Jewar International Airport
- Fully Approved Residential Plots
- 30 ft Wide Roads
- Pre-Launch Price Offer
- 700 Mtr Khatu Shyam Mandir
- Film City Yamuna Express Way

PLOT SIZES- 110 TO 200 SQ YARDS



WHY INVEST IN ATHARY CITY


















TRUE VISION REALTORS PRIVATE LIMITED

YOUR GATEWAY TO SMART PROPERTY INVESTMENTS



TRUE VISION REALTORS PRIVATE LIMITED

C -42 3RD FLOOR SECTOR 2 NOIDA - 201301